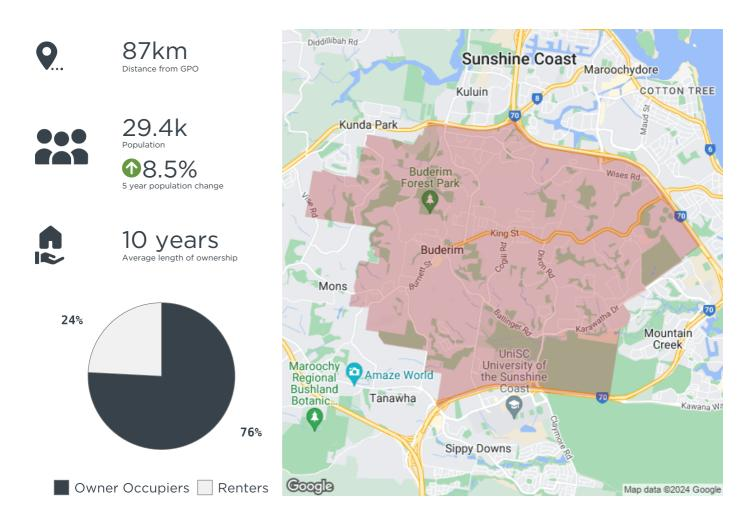
# Suburb Profile Report Buderim QLD 4556

Prepared on 13 August 2024

# CoreLogic





The size of Buderim is approximately 30.5 square kilometres. It has 78 parks covering nearly 18.9% of total area. The population of Buderim in 2011 was 27,068 people. By 2016 the population was 29,369 showing a population growth of 8.5% in the area during that time. The predominant age group in Buderim is 50-59 years. Households in Buderim are primarily childless couples and are likely to be repaying \$1800 - \$2399 per month on mortgage repayments. In general, people in Buderim work in a professional occupation. In 2011, 72.5% of the homes in Buderim were owner-occupied compared with 69.8% in 2016. Currently the median sales price of houses in the area is \$1,175,000.

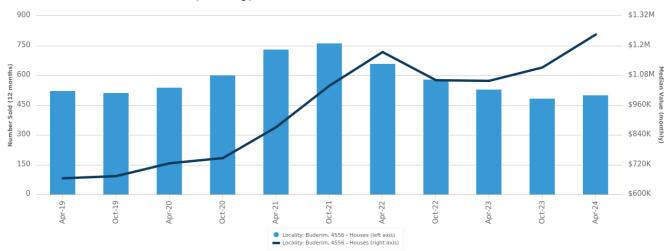
Total dwellings	Total new listings*	Median Value	Total number currently listed
9,191	566	\$1,249,421	112
2,703	148	\$694,411	20

<sup>\*</sup>Total number of unique properties listed for sale over the past 12 months.

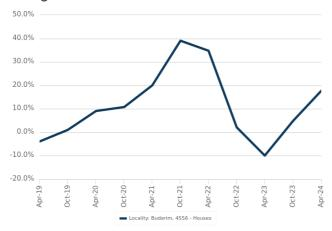


#### Houses: For Sale

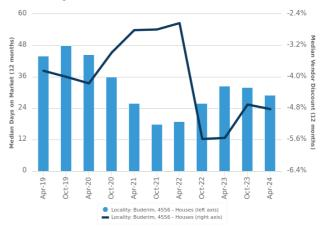
#### Number Sold vs. Median Value (monthly)



#### Change in Median Value



#### Median Days on Market vs. Median Vendor Discount





\$\$\$

\$1,400,000

The 75th percentile sale price of sales over the past 12 months within the suburb.

\$\$ Median Price\*

\$1,175,000

The middle sale price of all transactions recorded over the past 12 months within the suburb. Note that sale prices lower than \$10,000 and higher than \$80,000,000 are excluded from the analysis.

\$
Lower Quartile Price

\$932,500

The 25th percentile sale price of sales over the past 12 months within the suburb.

<sup>\*</sup>Statistics are calculated over a rolling 12 month period



# Houses: Market Activity Snapshot

#### On The Market





Recently Sold







Sold on 26 Jul 2024 \$953,000\*





**Boulevard Buderim QLD** 

35/18 North Buderim

Listed on 13 Aug 2024 Contact Agent



11 Fountain Road Buderim QLD 4556

Sold on 05 Jun 2024 \$1,050,000\*





33 Ballinger Road Buderim QLD 4556

Listed on 12 Aug 2024 Auction On Site Saturday August 17 at 4pm











12 Dawson Parade Buderim QLD 4556

Listed on 13 Aug 2024 Offers over \$1,239,000 considered

29





62 Lindsay Road Buderim QLD 4556

Sold on 09 Aug 2024 \$1,070,000\*







3/7 Box Street Buderim QLD 4556

Listed on 12 Aug 2024 Offers Over \$930,000





16/38 Mill Road Buderim QLD 4556

Sold on 09 Aug 2024 \$825.000\*













134 Mons School Road Buderim QLD 4556

Listed on 13 Aug 2024 Auction







15 Gumtree Drive Buderim QLD 4556









42 Somerset Drive Buderim QLD 4556

Listed on 13 Aug 2024 Contact Agent





24 Lindeman Avenue Buderim QLD 4556

Sold on 08 Aug 2024 Not Disclosed



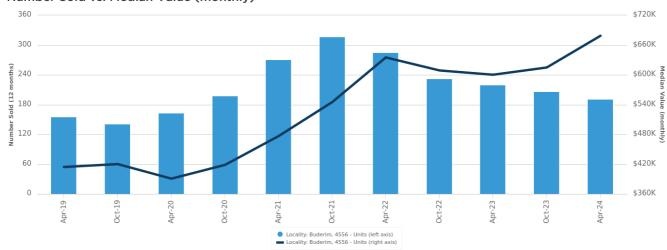


= number of houses currently On the Market or Sold within the last 6 months

\*Agent advised

# Units: For Sale

#### Number Sold vs. Median Value (monthly)

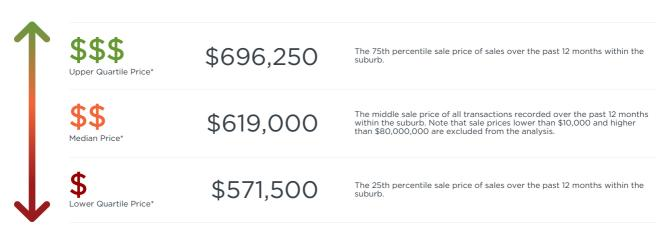


#### Change in Median Value

# 40.0% 30.0% 10.0% 10.0% 10.0% 4bi-13 4bi-25 4bi-27 4bi-27 4bi-28 4bi-29 4bi

#### Median Days on Market vs. Median Vendor Discount





<sup>\*</sup>Statistics are calculated over a rolling 12 month period



# Units: Market Activity Snapshot

#### On The Market





Sa434/405 Mooloolaba Road Buderim QLD 4556

Listed on 11 Jul 2024 Not Disclosed



405 Mooloolaba Road Buderim QLD 4556

Listed on 26 Jun 2024











#### Recently Sold





Sold on 07 Apr 2024 \$497,000







Not Disclosed







#### 7/19 Ballinger Court Buderim QLD 4556

Listed on 12 Aug 2024 \$549,000+



153/8 Starling Street Buderim QLD 4556

Listed on 12 Aug 2024 \$529,000















33/136 Stringybark Road Buderim QLD 4556

37/83 Lindsay Road Buderim QLD 4556

Sold on 01 Aug 2024 \$675,000\*

Sold on 12 Aug 2024 Not Disclosed

32





















47

Sold on 08 Aug 2024 \$791,000\*

6/139 Burnett Street

Buderim QLD 4556













8/19 Ballinger Court Buderim QLD 4556

Listed on 13 Aug 2024 Offers Over \$845,000

2/1 Spruce Court Buderim

Listed on 12 Aug 2024 \$695,000+

QLD 4556



1/3 Townsend Road **Buderim QLD 4556** 

Sold on 07 Aug 2024 \$720,000\*



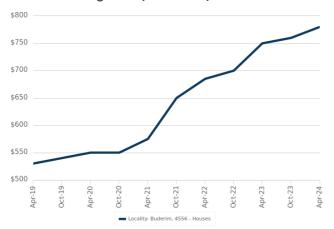
= number of units currently On the Market or Sold within the last 6 months



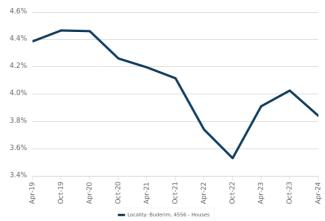


#### Houses: For Rent

#### Median Asking Rent (12 months)



# Indicative Gross Rental Yield (12 months)





## Houses: Rental Activity Snapshot

#### For Rent







14 Sheoak Court Buderim QLD 4556

Listed on 06 Aug 2024 \$670/W







6/101-105 King Street Buderim QLD 4556

Listed on 29 Jul 2024 \$495/W









4 Sandpiper Close Buderim QLD 4556

Listed on 13 Aug 2024 \$680/W







3/168 Burnett Street **Buderim QLD 4556** 







**4** 



4 Spruce Court Buderim QLD 4556

Listed on 13 Aug 2024 \$1,000/W



25 Illawong Street Buderim QLD 4556

Listed on 12 Aug 2024 \$1,950/W





= number of houses observed as On the Market for Rent within the last month

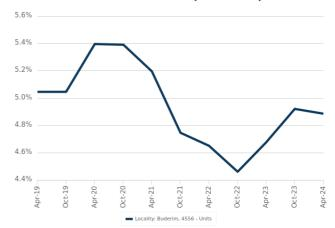




### **Units: For Rent**



#### Indicative Gross Rental Yield (12 months)





# Units: Rental Activity Snapshot







There are no 1 bedroom Units for rent in this suburb









26/156 Stringybark Road Buderim QLD 4556

Listed on 09 Aug 2024 \$550/W





2/119 King Street Buderim QLD 4556



Listed on 06 Aug 2024 \$550/W









16 Stringybark Road Buderim QLD 4556

Listed on 13 Aug 2024 \$620/W





6/2 Box Street Buderim QLD 4556

Listed on 12 Aug 2024 \$635/W





= number of units observed as On the Market for Rent within the last month

#### DISCLAIMER

#### Copyright

This publication reproduces materials and content owned or licenced by CoreLogic and may include data, statistics, estimates, indices, photographs, maps, tools, calculators (including their outputs), commentary, reports and other information (CoreLogic Data).

#### CoreLogic Standard Disclaimer

The CoreLogic Data provided in this publication is of a general nature and should not be construed as specific advice or relied upon in lieu of appropriate professional advice.

While CoreLogic uses commercially reasonable efforts to ensure the CoreLogic Data is current, CoreLogic does not warrant the accuracy, currency or completeness of the CoreLogic Data and to the full extent permitted by law excludes liability for any loss or damage howsoever arising (including through negligence) in connection with the CoreLogic Data.

This publication contains data and statistics provided by the Australian Bureau of Statistics, available at http://www.abs.gov.au/ and reproduced under Creative Commons Attribution 2.5 http://creativecommons.org/licenses/by/2.5/au/legalcode.

#### **Mapping Data**

A map showing an area or boundaries of a property is indicative only and may not be complete or accurate.

#### State and Territory Data

Based on or contains data provided by the State of Queensland (Department of Resources) 2023. In consideration of the State permitting use of this data you acknowledge and agree that the State gives no warranty in relation to the data (including accur acy, reliability, completeness, currency or suitability) and accepts no liability (including without limitation, liability in negligence) for any loss, damage or costs (including consequential damage) relating to any use of the data. Data must not be used for dir ect marketing or be used in breach of the privacy laws; more information at www.propertydatacodeofconduct.com.au

If you have any questions or concerns about the information in this report, please contact our customer care team.

Within Australia: 1300 734 318
Outside Australia: (+61) 7 3114 9999
Email us:customercare@corelogic.com.au